

GMR1438-2 GMR1438-2CK

Roger Beep

Battery Charger

Battery Level Meter

Channel Monitor

Channel Scan

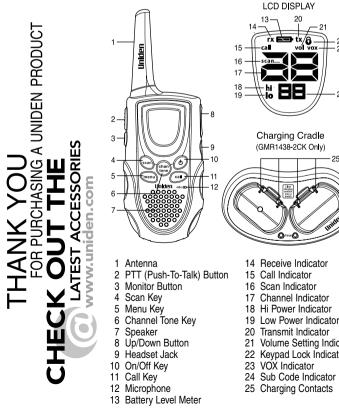
Keypad Lock

- 15 GMRS / 7 FRS Channels
- 99 Sub Codes
- (CTCSS Tone and DCS Code)
- Up to 14 Mile Bange*
- Internal VOX Circuitry
- 5 Selectable Call Tone Alerts
- Backlit LCD Display
- Optional Headset Accessories
- Headset Jack



*Range may vary depending on environmental and/or topographical conditions.

GMR1438 RADIO



Congratulations on your purchase of the Uniden GMR1438 Series (General Mobile Radio Service) radio. This lightweight, palm-sized, radio is a state-of-the-art device, equipped with many valuable features. Use it at sporting events, to stay in contact with family and friends, hiking, skiing, outdoors, or in a neighborhood watch for vital communication.

PACKAGE CONTENTS

Depending on the model configuration, your package should include:

GMR1438-2 Two GMR1438 Radios with Belt Clips

GMR1438-2CK

Two GMR1438 Radios with Belt Clips One Dual Charging Cradle (#RC1032) Two Rechargeable Batteries (BP40) One AC Adapter (AD-0001)

To order the following optional accessories, visit out web site @www.uniden.com or call 1-800-554-3988 during regular business hours. Use only Uniden accessories.

- NiMH Battery Pack #BP40
- Charging Cradle #RC1032
- Headset #HS910/HS915/ZA-133
- AC Adapter (AD-0001)

GMRS LICENSE

The GMR1438 radio operates on the General Mobile Radio Service (GMRS) frequencies when using Channels 1-7 and channels 15-22. You must have a GMRS license issued by the Federal Communications Commission to legally use these channels. For licensing information and application forms, visit the FCC online at: www.fcc.gov/wtb/uls or call the FCC hotline at 1-800-418-3676. If you have any questions, you can contact the FCC direct at 1-888-225-5322. No license is required for operation on channels 8-14 or operation on any channel in Canada.

INSTALL THE BATTERY

GMR1438 radio uses a supplied NiMH battery pack (GMR1438-2CK Only) or 4 AAA alkaline batteries (not included).

To install the NiMH battery pack: 1) Make sure your radio is OFF.

2) Remove the battery compartment door by

pressing the tab at the bottom of the compartment door, and remove the cover.

- 3) Install the NiMH battery pack into the battery compartment. Be certain to follow the instructions written on the label on the battery pack. Installing the battery pack incorrectly will prevent the unit from operating.
- 4) Replace the battery compartment door.

BATTERY LEVEL AND LOW BATTERY ALERT

This unit has a battery level meter on the display to indicate the status of the batteries. When the battery in the unit is low, the battery level meter icon icon flashes. Recharge the NiMH battery pack immediately or if you are using the alkaline batteries, you must replace the alkaline batteries in order to continue using the radio.

Warning! To avoid the risk of personal injury or property damage from fire or electrical shock, only use the Uniden accessories specifically designated for this product.

CHARGING THE RADIO

GMR1438-2CK includes charging cradle and rechargeable battery packs. Follow these instructions to recharge the radios in a charging cradle. Make sure to turn the radio OFF before placing the radio in the charging cradle. Otherwise the battery level meter icon won't indicate properly.

Note: *GMR1438-2* does not include rechargeable batteries or charger.

- Connect the AC adapter (# AD-0001) to DC IN 9V jack and to a standard 120V AC wall outlet.
- 2) Set the charging cradle on the desk or tabletop, and place the radio in the charging cradle with the keypad facing forward.
- 3) Make sure that the LED illuminates. Charge the battery pack for 16 hours and remove the radio from the charging cradle after charge.

Note: The charge indicator LEDs will remain on as

- Use only the supplied battery and AC adapter or approved accessories from Uniden.
- Charge time may vary depending on the battery life remaining.
- Do not recharge alkaline batteries. Doing so car create a safety hazard or damage the radio.
- For fastest charging, turn off the radio before charging.

USING THE RADIO

In order to get the most out of your new radio, read this reference quide completely before attempting to operate the unit.

Turning the Radio On and Adjusting the Volume

- 1) Press and hold the \bigcirc key to turn the radio ON, and increase the speaker volume by pressing the \blacktriangle key. To decrease the volume, press the \checkmark key.
- 2) Press and hold the \bigcirc key again to turn the radio

Adjusting the Sound (Key Beeps)

Your radio emits a been each time one of the keys (except for the PTT button and call key) is pressed. To turn this sound OFF, press and hold the *call* key while turning ON the radio. Repeat this step to turn the sound ON.

Choosing a Channel

Your radio has 22 channels and 99 Sub codes you can use to talk to others. In order to speak to someone, each of you must be set to the same channel and Sub code.

To choose a channel:

With the radio in "Normal" operating mode press the *chan tone* key and press the ▲ or ▼ key to increase or decrease the channel number displayed.

Note: Channels 1-7 have an typical range of up to 14 miles. Channels 8-14 have an typical range of up to 5 miles. Channels 15-22 have an typical range of up to 14 miles. You can know which GMRS or FRS channel is active by the icon. hi icon is displayed while scanning GMRS channels, and the lo icon is displayed while scanning FRS channels.

Choosing a Sub Code

Each of the channels 1-22 may have any one of the codes, OFF or 1-99 selected, Code oF (OFF) indicates no Sub code selected and your radio can receive a signal regardless of the code settings of the transmitting radio.

-) Press chan tone in channel select mode. The subcode indicator will flash.
- 2) Press the \blacktriangle or \blacktriangledown key to increase or decrease the code number displayed. You can also select oF (OFF) at this stage.

3) Exit the Menu.

Channel Scan Feature

Your GMR1438 radio has a channel scan feature that allows you to easily scan all 22 channels. When an active channel is detected, the radio pauses on that channel until the channel is clear. Then after a 2 second delay, the radio continues scanning. Pressing the *PTT* button while the scan is paused on a channel allows you to transmit on that channel.

To turn ON channel scan:

Press the scan key until the scan... icon is displayed. The channel number on the display changes as the radio rapidly cycles through the channels

To turn OFF channel scan:

Press the *call*. *PTT*. *menu* or *scan* key.

Talking on Your Radio

To talk to others using the radio:

-) Press and hold the **PTT** button and speak in a clear, normal voice about 2-3 inches away from the microphone. While you are transmitting, the tx icon appears on the display. To avoid cutting off the first part of your transmission, pause slightly after pressing the PTT button before you start talking.
- 2) When you have finished speaking, release the PTT button. You can now receive incoming calls. While receiving, the **rx** icon appears on the display.

Monitor Mode Feature

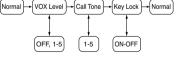
Your GMR1438 radio allows you to listen for weak signals on the current channel at the press of a

- To turn ON the Monitor Mode:
- For brief listening, press *mon* button. The **rx** icon blinks
- Press and hold mon button for 2 seconds until two beeps sound for continuous listening. The receiver circuit stays open. letting both the noise and weak signals to be heard.
- To turn OFF Monitor Mode:

Press mon button to return to "Normal" mode. and the **rx** icon stops blinking and disappears.

Navigating through the Menu

To access the advanced features of the GMR1438. vour radio has a Menu function.



- 1) To enter the Menu, press the menu key,
- 2) Additional presses of the *menu* key advances you through the Menu until exiting to "Normal"
- operating mode. 3) Other methods of exiting the Menu function are:
- a. Press and hold the 🗢 kev again.
- b. Press the PTT. mon. call. scan or chan tone
- . Wait 10 seconds until the unit automatically returns to "Normal" mode.

long as the radios are left in the charger.

general mobile radio service

Transmitting a Call Tone Your GMR1438 radio is equipped with 5 selectable

> call tones that are transmitted when the call key is pressed. To select a call tone:

Voice Operated Transmission

pushing the PTT button.

To select the VOX level:

of the VOX circuit.

Your GMR1438 radio is equipped with a user

selectable Voice Operated Transmitter (VOX) that

can be used for automatic voice transmissions. The

VOX feature is designed to be used with a headset

with a microphone. Transmission is initiated by

speaking into the remote microphone instead of

1) Enter the Menu. Advance through the Menu until

the vox icon appears on the display. The current

level (OFF, 1-5) will be indicated. Level oF (OFF)

disables VOX, while levels 1-5 set the sensitivity

2) Press either the \blacktriangle or \checkmark key to the desired VOX

environments, and use a higher level to reduce

undesired activation in very noisy environments.

sensitivity level. Use level 1 for increased

sensitivity to voice in normally quiet

1) Enter the Menu. Advance through the Menu until the **call** icon is shown on the display. The current

call tone number (1-5) is indicated. 2) Press the \blacktriangle or \checkmark key to increase or decrease the number to the desired call tone. Each tone will be heard through the speaker.

To transmit the selected call tone, press the *call* key. The selected tone will automatically be transmitted for a fixed length of time. Call Tone will be cancelled when the **PTT** button is pressed.

Key Lock

To lock the keypad:

- 1) Enter the Menu. Advance through the Menu until the **b** icon appears on the display. The current Key Lock status oF (OFF) blinks on the display.
- 2) To switch the Key Lock mode from oF (OFF) to on, press the kev. 3) To confirm the setting, press the *menu* key.
- The radio returns to the "Normal" mode.

Note: If you exit the setting mode before confirming your selection by pressing the **menu** key, the Key Lock setting will be set to oF (OFF).

 Press and hold the
 ⁽¹⁾ key to turn the radio OFF. 2) Press and hold the \bigcirc key again to turn the radio ON. The keypad is unlocked.

Automatic Power Save Feature

Your GMR1438 radio has a unique circuit designed to dramatically extend the life of the batteries. If there is no transmission nor an incoming call within 3 seconds, your radio switches to the Power Save mode. The radio is still able to receive transmissions in this mode.

LCD Backlight

The LCD Backlight automatically turns ON when any key (except the PTT button) is pressed. The LCD display illuminates for 10 seconds before turning OFF.

Roger Beep

Roger Beep is a BEEP that is sent to notify the end of transmission (both PTT and VOX transmission). Roger Beep can be heard through the speaker when both Roger beep and Key Beep are set to ON. When Roger beep is set to ON and Key Beep OFF, Roger Beep will not be heard from the speaker but it will be transmitted to your party. When Roger Beep is set to OFF. Roger Beep neither be herad nor transmitted.

To turn ON Roger Beep:


Press and hold the **A** key while turning ON the radio.

To turn OFF Roger Beep:

Press and hold the \blacktriangle key while turning ON the radio.

Please do not send products or other correspondence to this address.

039.0



Uniden® **PRODUCT REGISTRATION DEPARTMENT** PO BOX 44486 **DENVER CO 80201-4486** USA

Haldhardd Haradd dalad alla halad alla alla dalaad

Uniden®

PRODUCT REGISTRATION CARD

Complete the attached registration card and return today to receive these 3 important benefits:

CONFIRM YOUR WARRANTY:

Your prompt product registration confirms your right to the protection available under the terms and conditions of your Uniden warranty.

PROTECT YOUR PRODUCT:

We will keep the model number and date of purchase of your new Uniden product on file to help you refer to this information when necessary.

HELP US DEVELOP NEW PRODUCTS:

We value your input! Your responses will help us bring you new products specifically designed to meet your needs.

To unlock the keypad:

Please fill-out and return this card within 10 da	ıys!
---	------

First name: Initial: Last name: Address: (unlower and street) Apt number: Address: (unlower and street) Apt number: Address: (unlower and street) Apt number: Chip: State: Zip code: E-mail address: E-wait for eachy offers or communications from Uniden via e-mail. Lunderstand this e-mail address may be street with indrivation from other sources. Date of purchase:	Please fill-out and return this care	
Address: (number and street) Apt number: City: State: Zip code: City: State: State: Zip code: City: State: State: State: State: City: State: State: State: State: State: City: State:	First name: Initial:	
City: State: Zip code: City: State: State: State: City: State: State:<		
Gity: State: Zip code: E-mail address: (Event:::yourname@yourheat.com)		
E-mail address: E-ourse: yourname@yourhoat.com The share of the receive offers or communications from Uniden via e-mail. The share of the receive offers or communications from Uniden via e-mail. The share of the and/or combined with information from other companies via e-mail. I understand this e-mail address may be shared with information from other sources. The our of the and/or combined with information from other sources. The our of the back of each unit The our of t		
<td< th=""><th></th><th></th></td<>		
<td< th=""><th></th><th></th></td<>		
 2 well to receive offers or communications that may interest me from other companies via e-mail. Lunderstand this e-mail address may be shared with and/or combined with information from other sources. Date of purchase:	E-mail address: (Example: yourname@yourhost.com)	
Month Day Year Purchase Price: Year Gender Birth Date Male Female Month Serial Number: (Located on the back of each unit) Wrich Uniden product Wrich Uniden product 1 Wrich Uniden product: 1 1 Wrich Uniden product: 1 1 Check the two (2) most important features to you on this </th <th>2. Ves! I want to receive offers or communications that may interest</th> <th>est me from other companies via e-mail. I understand this e-mail address mail</th>	2. Ves! I want to receive offers or communications that may interest	est me from other companies via e-mail. I understand this e-mail address mail
Purchase Price: Image: Second Number: Out excluding tax) Serial Number: Child #1 2 Child #2 2 Child #1 2 Child #2 2 Rent Model Number: Child #1 2 Child #2 Child #2 Child #2 Child #2 Child #2 Child #3 Child #3 Child #4 Ch		and younger:
Image: the second se	Purchase Price: \$00 (excluding tax)	Male Female Month Year
Image:	Serial Number: (Located on the back of each unit)	
Image: Including yourself, how many people live in your household? 1 B Education: (Please check which category applies to you): 1 Some high school 3. College degree Verify the standard of the stand		17 For your primary residence, do you:
Model Number: (Example: GMRS540-2, WX500) // Heat States: 1 Graduate degree // Heat States: 1 Male // Your gender: 1 Male // Your gender: 1 Male // Loud gourself, how many people live in your household? // State States: 3 Recommendation // Or transfered from Carling // Number of channels // Uve martial status: 1 Male // Number decored: 1 Male // State States: 1 Male // States // States <th>(Applies to FRS/GMRS only)</th> <th>18 Education:</th>	(Applies to FRS/GMRS only)	18 Education:
Which Uniden product did you purchase? 1 FRS/GMRS Radio 2 Weather Radio Store Name:	Model Number: (Example: GMRS540-2, WX500)	(Please check which category applies to you): 1. □ Some high school 3. □ College degree
I _ CRS/MRS Radio 2. Weather Radio Store Name:		2. Completed high school 4. Graduate degree
Store Name: Books/magazines Check the two (2) most important reasons influencing your purchase of this Uniden Product: I. Uniden reputation S. Evatures S. Evatures Received as a gift Gradening supplies Check the two (2) most important features to you on this Uniden product: S. Duality/durability Check the two (2) most important features to you on this Uniden product: I. Bange Clarity Check the two (2) most important features to you on this Uniden product: Check the two (2) most important features to you on this Uniden product: Check the two (2) most important features to you on this Uniden product: Check the two (2) most important features to you on this Uniden product: Check the two (2) most important features to you on this Uniden product: Check the two (2) most important features to you on this Uniden product: Check the two (2) most important features to you on this Uniden product: Check the two (2) most important features to you on this Uniden product: Check the two (2) most important features to you on this Uniden product: Check the two (2) most important features to you on this the organism of Shopping Charling the product? Magazine Ad Date of your birti: Month Day Year Date of your birti: Month Day Year Including yourseff, how many people live in your household? Including yourseff, how many people live in your household?	Which Uniden product did you purchase?	
2. Check the two (2) most important reasons influencing your purchase of this Uniden Product:		1. Books/magazines 🛛 🖓 🖓
Check the two (2) most important reasons influencing your 1 Uniden reputation 2 Previous experience 3 Features 4 Value for price 5 Quality/durability Check the two (2) most important features to you on this 1 Range 6 Color 1 Range 6 Color 1 Range 1 Range 1 Channels can 3 Charling 1 Range 1 Range 1 Charles for product: 1 Range 1 Color 2 Low battery alert 3 Charles for product? 1 Anuto squelch How did you first become aware of this product? Image and for friend/Pamily 1 Previous Use 1 <		3. Children's products 🕺 🗖 🗖 🗖
Check the two (2) most important reasons inducting your 6. Costfus/hobbies 1 1 Uniden reputation 6. Important features of you on this 2 Previous experience 7. Crafts/hobbies 1 3. Important features to you on this 0. Other 1. Importance/financial products 1 5. Important features to you on this 0. Other 1. Importance/financial products 1 1. Importance financial product 1. Importance/financial product 1 1. Importance/financial product 1. Importance financial product 1. Importance/financial product 1 1. Importance/financial product 1. Importance financial product 1. Importance/financial product 1 1. Importance/financial product 1. Importance financial product 1. Importance/financial product 1 1. Importance/financial product 1. Importance financial product 1. Importance/financial product 1. Importance/financial product 1. Importance/financial product 1. Importance 7. Design 3. Important features on you on this 1. Importance/financial product 1. Importance/financial product 1. Importance 7. Importance 7. Predoct 1. Importance/financial product 1. Importance/financial product		
1. □ Online reputation 6. □ Signer Appearance 2. □ Previous experience 7. Warranty 3. □ Features 8. □ Received as a gift 4. ∪ Value for price 9. □ Other	purchase of this Uniden Product:	6. Cosmetics/jewelry 🗆 🗆 🗆
3. □ Features 8. □ Received as a gift 4. □ Value for price 9. □ Other		8 Gardening supplies 🔲 🔲 🗍
1 Undarity/Unitability 1 Check the two (2) most important features to you on this 1 Range 6 Color 1 Range 6 Color 2 Low battery alert 7 Design 3 Clarity 8 Channel scan 4 Number of channels 9 LCD backlight 5 Auto squelch 7 Recommendation 6 TO Magazine Ad 9 Direct Mail 7 Magazine Ad 9 Direct Mail 6 TV Ad 8 Cellecting 28 Pets-dags Your gender: 1 Married 2 Single 3 Cleitural attus: 1 Married 2 Single Date of your birth:	3. □ Features 8. □ Received as a gift	9. Gifts
Check the two (2) most important features to you on this Uniden product: 1		11. Insurance/financial products
Check the two (2) most important features to you on this Uniden product: 1.4. Travel 1.4. Travel 1.1. Travel 1.1. Range 6.1. Color 1.5. Other 1.5. Other 1.5. Other 1.5. Other 2.1. Low battery alert 7. Design 1.1. Channel scan 1.1. Channel scan 1.1. Channel scan 1.1. Channel scan 3.1. Clarity 8.1. Channel scan 9.1. LCD backlight 1.1. Channel scan 1.1. Channel scan 4.1. Number of channels 9.1. LCD backlight 1.1. Channel scan 1.1. Channel scan 1.1. Channel scan 4.1. Previous Use 7. Checommendation of Salesperson 1.1. Chastrology 2.1. Courmet food/cooking 2.1. Newspaper Ad 9. Direct Mail 0.1. Checommendation 0.1. Checommendation 1.1. Chastrology 2.1. Courmet food/cooking 5.1. Magazine Ad 9. Direct Mail 0.1. Crastrology 2.1. Investing 1.1. Chastrology 2.1. Investing 6.1. TV Ad 9. Direct Mail 1.1. Crastrology 2.1. Play sports 1.1. Crastrology 2.1. Play sports Your gender: 1.1. Married 2.1. Single 1.1. Crastrology 2.1. Play sports 1.1. Crastrology 2.1. Play sports Date of your		
1 Range 6. Color 2. Low battery alert 7. Design 3. Clarity 8. Channels can 4. Number of channels 9. LCD backlight 5. Auto squelch 1. American Express/Diners Club 4. Visa/MasterCard 4. Number of channels 9. LCD backlight 3. Retail/Gas 6. None 1. Previous Use 7. Recommendation of Salesperson of Salesperson of Salesperson of Friend/Family 2. Auto racing 22. Grandchildren 3. In R-Store Display 8. Recommendation of Friend/Family 3. Automotive work 23. Home decorating 4. Newspaper Ad 9. Direct Mail Casino gambling 26. Lottery/sweepstakes 6. TV Ad 2. Female 1. Consing/recipes 30. Pets-cotner Your gender: 1. Married 2. Single 3. Sking/snowboarding Date of your birth:		14. Travel 🗆 🗆 🗆
2. □ Low battery alert 7. □ Design 3. □ Clarity 8. □ Channel scan 4. □ Number of channels 9. □ LCD backlight 5. □ Auto squelch 1. □ American Express/Dirers Club 4. □ Visa/MasterCard Comparison Shopping 1. □ Previous Use 7. □ Recommendation 2. □ Comparison Shopping of Salesperson 3. □ In-Store Display 8. □ Recommendation 4. □ Newspaper Ad 9. □ Direct Mail 5. □ Magazine Ad 9. □ Direct Mail 6. □ TV Ad 2. □ Single Your gender: 1. □ Male 9 toth your birth:		
4. □ Number of channels 9. □ LCD backlight 2. □ Discover 5. □ Other 5. □ Auto squelch 3. □ Retail/Gas 6. □ None Comparison Shopping of Salesperson 3. □ Previous Use 7. □ Recommendation of Salesperson 3. □ In-Store Display 8. □ Recommendation 3. □ Astrology 21. □ Gourmet food/cooking 4. □ Newspaper Ad 9. □ Direct Mail 5. □ Camping/hiking 25. □ Investing 5. □ Magazine Ad 9. □ Direct Mail 5. □ Collecting 28. □ Pets-cats 6. □ TV Ad 9. □ Direct Mail 7. □ Pets-cats 8. □ Collecting 28. □ Pets-cats Your gender: 1. □ Married 2. □ Single 1. □ Crafts/needlework 31. □ Play sports Your marital status: 1. □ Married 2. □ Single 1. □ Dority ourself, now many people live in your household? 3. □ Skiing/snowboarding 1. □ Cluding yourself, how many people live in your household? Year 3. □ Artening 3. □ Vitamins/natural foods	2. 🗆 Low battery alert 7. 🗖 Design	
5. □ Auto squelch 3. □ Retail/Gas 6. □ None 21 Someone in my home enjoys: 1. □ Previous Use 7. □ Recommendation 0 Salesperson 3. □ In-Store Display 8. □ Recommendation 1. □ Astrology 21. □ Gournet food/cooking 4. □ Newspaper Ad of Friend/Family 3. □ Automotive work 3. □ In-Store Display 8. □ Recommendation 5. □ TV Ad 9. □ Direct Mail 6. □ TV Ad 9. □ Direct Mail 6. □ TV Ad Your gender: 1. □ Male 2. □ Female Your marital status: 1. □ Married 2. □ Single 3. □ Cycling 3. □ Retail/Gas 6. □ None Date of your birth: □ □ □ □ □ □ □ □ □ □ □ □ □ □ □ □ □ □ □		2 Discover 5 0 Other
How did you first become aware of this product? 1. Astrology 21. Gournet food/cooking 1. Previous Use 7. Recommendation 3. Auto racing 22. Grandchildren 3. In-Store Display 8. Recommendation 3. Auto racing 22. Grandchildren 4. Newspaper Ad of Friend/Family 5. Camping/hiking 25. Investing 5. Magazine Ad 9. Direct Mail 6. Casino gambling 26. Lottery/sweepstakes 6. TV Ad Pets-dogs 9. Computers/Internet 29. Pets-dogs Your gender: 1. Married 2. Single 1. Crafts/needlework 31. Play sports Your marital status: 1. Married 2. Single 1. Crafts/needlework 31. Play sports 1. Collecting 33. Sking/snowboarding 35. Travel-Foreign 1. Crafts/needlework 31. Play sports 35. Travel-Foreign Date of your birth:		
1. □ Previous Use 7. □ Recommendation 2. □ Auto račing 22. □ Grandchildren 2. □ Comparison Shopping of Salesperson 3. □ Automotive work 23. □ Home decorating 3. □ N-Store Display 8. □ Recommendation 4. □ Books 24. □ Hunting/shooting 4. □ Newspaper Ad of Friend/Family 5. □ Casino gambling 26. □ Lottery/sweepstakes 6. □ TV Ad 9. □ Direct Mail 6. □ Casino gambling 28. □ Pets-cats Your gender: 1. □ Male 2. □ Female 9. □ Computers/Internet 29. □ Pets-cother Your marital status: 1. □ Married 2. □ Single 11. □ Crafts/needlework 31. □ Play sports Your marital status: 1. □ Married 2. □ Single 12. □ Cultural art/events 32. □ Skiing/snowboarding Date of your birth:	How did you first because surgers of this was due to	
2. □ Comparison Shopping of Salesperson 3. □ Automotive work 23. □ Home decorating 3. □ In-Store Display 8. □ Recommendation of Friend/Family 5. □ Augazine Ad 9. □ Direct Mail 5. □ Camping/hiking 25. □ Investing 5. □ Magazine Ad 9. □ Direct Mail 6. □ Casino gambling 26. □ Lottery/sweepstakes 6. □ TV Ad 7. □ Cigars 27. □ Pets-cats 8. □ Collecting 28. □ Pets-cother 10. □ Cooking/recipes 30. □ Photography Your marital status: 1. □ Married 2. □ Single Date of your birth:	1. Previous Use 7. Recommendation	2. 🗆 Auto racing 22. 🗆 Grandchildren
4. □ Newspaper Ad´ of Friend/Family 5. □ Camping/hiking 25. □ Investing 5. □ Magazine Ad 9. □ Direct Mail 6. □ Casino gambling 26. □ Lottery/sweepstakes 6. □ TV Ad 7. □ Pets-cats 8. □ Collecting 28. □ Pets-cats Your gender: 1. □ Male 2. □ Female 9. □ Computers/Internet 29. □ Pets-cats Your marital status: 1. □ Married 2. □ Single 11. □ Crafts/needlework 31. □ Play sports Your marital status: 1. □ Married 2. □ Single 12. □ Cultural art/events 32. □ Skling/snowboarding Date of your birth:	2. Comparison Shopping of Salesperson	3. ☐ Automotive work 23. ☐ Home decorating
5. Magazine Ad 9. Direct Mail 6. Casino gambling 26. Lottery/\$weepstakes 6. TV Ad 7. Cigars 27. Pets-cats 8. Collecting 28. Pets-codgs 9. Conputers'Internet 29. Pets-other 10. Cooking/recipes 30. Photography 11. Crafts/needlework 31. Play sports Your marital status: 1. Married 2. Single 12. Cultural art/events 32. Self improvement 13. Cycling 33. Skiing/snowboarding 14. Dieting/weight control 34. Travel-Foreign Date of your birth:		
Your gender: 1. Male 2. Female 8. Collecting 28. Pets-dogs Your gender: 1. Married 2. Female 9. Computers/Internet 29. Pets-other Your marital status: 1. Married 2. Single 11. Crafts/needlework 31. Play sports Date of your birth:	5. 🗆 Magazine Ad 9. 🗆 Direct Mail	6. □ Casino gambling 26. □ Lottery/sweepstakes
Your gender: 1. Male 2. Female 10. Cooking/recipes 30. Photography Your marital status: 1. Married 2. Single 11. Crafts/needlework 31. Play sports Date of your birth:		8. Collecting 28. Pets-dogs
Your marital status: 1. Married 2. Single 11. Crafts/needlework 31. Play sports Date of your birth:	Your gender: 1. 🗆 Male 2. 🗆 Female	
Date of your birth:		11. Crafts/needlework 31. Play sports
Date of your birth:	Your marital status: 1. 🗆 Married 2. 🗆 Single	13. □ Cycling 33. □ Skiing/snowboarding
Month Day Year 16. Donating to charity 36. Vacation cruises Including yourself, how many people live in your household? 18. Fitness/exercise 38. Wines 19. Gardening 39. Woodworking		
Including yourself, how many people live in your household? 18. Fitness/exercise 38. Wines 39. Woodworking 39.	Month Day Year	16. Donating to charity 36. Vacation cruises
19. Gardening 39. Woodworking	Including yourself, how many people live in your household?	18. 🗆 Fitness/exercise 38. 🗆 Wines
(Examples: 01, 02, etc.) Children (18 and younger) Adults 20. Golf 40. Worship/Bible		19. Gardening 39. Woodworking
(examples: 01, 02, etc.) Contarter (18 and younger) Actures Address will help us and other companies reach you with offers that may interest you.	· · · · · · · · · · · · · · · · · · ·	

Channels Sub Codes Operating F Power Sour Range Battery Life	3 6 6 6 7 7 7 7 7 7 7 7 7 7 7 7 7 7 7 7	15 GMRS/7 FRS 38 Sub-Audible Tones 61 DCS Codes UHF 462.5500 - 467.7125 MHz NiMH Battery Pack (BP40) or 4 AAA Alkaline Batteries Channel 1-7 up to 14 miles Channel 8-14 up to 5 miles Channel 15-22 up to 14 miles 12 Hours typ Alkaline Batteries (5/5/90 duty cycle) 12 Hours typ NiMH Battery Pack		DCS C Tone No. 39 40 41 42 43 44 45 46 47 48	Code List Octal Code 23 25 26 31 32 43 43 47 51 54 65	
2 462.5875 3 462.6125 4 462.6375 5 462.6625 6 462.6875	Cross Ref. FRS & GMRS 1 FRS & GMRS 2 FRS & GMRS 3 FRS & GMRS 3 FRS & GMRS 4 FRS & GMRS 7 FRS & GMRS 7 FRS 8 FRS 9 FRS 10	12 13 14 15 16 17 18 19 20 21	Freq. 467.6625 467.6875 462.5500 462.5500 462.6500 462.6250 462.6500 462.6750 462.7000 462.7250	FRS 13 FRS 14 GMRS 11 GMRS 8 GMRS 12 GMRS 9 GMRS 13 GMRS 10 GMRS 14	49 50 51 52 53 54 55 56 57 58 59 60	71 72 73 74 114 115 116 125 131 132 134 143
oF O 1 67 2 71 3 74 4 77 5 79 6 82 7 85 8 86 9 91 10 94 11 97 12 10 13 10 14 10 15 11 16 11	art (Hz) req. FF 1.9 1.4 7.0 9.7 2.5 5.4 3.5 1.5 1.5 1.5 1.5 1.8 7.4 90.0 93.5 17.2 10.9 14.8 8.8	Cod 20 21 22 23 24 25 26 27 28 29 30 31 32 33 34 35 36 37	le Fre 13 14 14 15 15 16 16 16 16 16 16 16 16 16 16 16 16 16	1.8 5.5 1.3 5.2 1.4 5.7 2.2 7.9 3.8 9.9 5.2 2.8 3.5 5.7 3.1 5.7 3.6		

38

250.3

SPECIFICATIONS

REGULATORY INFORMATION

This device complies with Part 15 of the FCC Rules. Operation is subject to the following two conditions:

Tone Octal

61

62

63

64

65

66

67

68 205

69 223

70

71

72 244

73 245

74

75

76

77

78

79 306

Code

152

155

156

162

165

172

174

226

243

251

261

263

265

271

80 311

81 315

82 331

Tone Octal

No. Code

83 343

84 346

85 351

86 364

87 365

88 371

89 411

90 412

91 413

92 423

93 431

445

464

94 432

95

96

97 465

98 466

99 503

. .

- -

. .

- -

- -

(1) This device may not cause harmful interference. (2) This device must accept any interference received, including interference that may cause undesired operation.

Important: Changes or modifications to this unit not expressly approved by Uniden could void your authority to operate this unit. Your radio is set up to transmit a regulated signal on an assigned frequency. It is against the law to alter or adjust the settings inside the radio to exceed those limitations. Any adjustments to your radio must be made by qualified technicians.

To be safe and sure:

 Never open your radio's case. Never change or replace anything in your radio except the batteries.

Your radio might cause TV or radio interference even when it is operating properly. To determine whether your radio is causing the interference, turn it off. If the interference goes away, your radio is causing it. Try to eliminate the interference by moving your radio away from the receiver. If you cannot eliminate the interference, the FCC requires that you stop using the radio.

Hazardous Environments: Do not operate the radio in hazardous environments. Explosion or fire may result. Do not operate the radio near unshielded electrical blasting caps. Under certain conditions, radios can interfere with blasting operations and may cause an explosion. Turn your radio OFF to prevent accidental transmission when in a blasting area or in areas posted: "Turn off two-way radio." Construction crews often use remote control RF devices to set off explosives.

Care and Safety: To clean the radio, use a soft cloth dampened with water. Do not use cleaners or solvents because they can harm the body of the unit and leak inside, causing permanent damage. Use a dry, lint-free cloth to clean the battery contacts. Do not submerge the unit in water. If the unit gets wet, turn it off and remove the batteries immediately.

Dry the battery compartment with a soft cloth to minimize potential water damage. Leave the battery compartment cover off overnight to ensure complete drying. Do not use the radio until the unit is completely dry.

If you prefer not to receive these offers, please check here []. PLEASE FOLD AND SEAL WITH TAPE BEFORE MAILING. DO NOT STAPLE.

18

19

123.0

127.3

RF EXPOSURE INFORMATION

WARNING! Read this information before using the radio. In August 1996 the Federal Communications Commission (FCC) of the United States with its action in Report and Order FCC 96-326 adopted an updated safety standard for human exposure to radio frequency electromagnetic energy emitted by FCC regulated transmitters

Those guidelines are consistent with the safety standard previously set by both U.S. and international standards bodies. The design of the radio complies with the FCC guidelines and these international standards.

Never allow children to operate the radio without adult supervision and the knowledge of the following auidelines.

WARNING! It is up to the user to properly operate this radio transmitter to insure safe operation. Please adhere to the following:

Use only the supplied or an approved antenna. Unauthorized antennas, modifications, or attachments could impair call guality, damage the radio, or result in violation of FCC regulations. Do not use the radio with a damaged antenna. If a damaged antenna comes into contact with the skin, a minor burn may result. Please contact your local dealer for a replacement antenna.

Body-worn Operation

This device was tested for typical body-worn operations using the supplied belt-clip. To maintain compliance with FCC RF exposure requirements, Body-worn operations are restricted to the supplied belt-clip.

For hand-held operation, the radio should be held 1 inch from the user's face. The use of accessories that do not satisfy these requirements may not comply with FCC RF exposure requirements and should be avoided.

For more information about RF exposure, please visit the FCC web site at www.fcc.gov.

ONE YEAR LIMITED WARRANTY

Important: Evidence of original purchase is required for warranty service. WARRANTOR: UNIDEN AMERICA CORPORATION ("Uniden") ELEMENTS OF WARRANTY: Uniden warrants, for one year, to the original retail owner, this Uniden Product to be free from defects in materials and craftsmanship with only the limitations or exclusions set out below.

WARRANTY DURATION: This warranty to the original user shall terminate and be of no further effect 12 months after the date of original retail sale. The warranty is invalid if the Product is: (A) damaged or not maintained as reasonable or necessary, (B) modified, altered, or used as part of any conversion kits, sub-assemblies, or any configurations not sold by Uniden, (C) improperly installed. (D) serviced or repaired by someone other than an authorized Uniden service center for a defect or malfunction covered by this warranty, (E) used in any conjunction with equipment or parts or as part of any system not manufactured by Uniden, or (F) installed or programmed by anyone other than as detailed by the owner's manual for this product.

STATEMENT OF REMEDY: In the event that the product does not conform to this warranty at any time while this warranty is in effect, warrantor will either, at its option, repair or replace the defective unit and return it to you without charge for parts, service, or any other cost (except shipping and handling) incurred by warrantor or its representatives in connection with the performance of this warranty. Warrantor, at its option, may replace the unit with a new or refurbished unit. THE LIMITED WARRANTY SET FORTH ABOVE IS THE SOLE AND ENTIRE WARRANTY PERTAINING TO THE PRODUCT AND IS IN LIEU OF AND EXCLUDES ALL OTHER WARRANTIES OF ANY NATURE WHATSOEVER, WHETHER EXPRESS, IMPLIED OR ARISING BY OPERATION OF LAW, INCLUDING, BUT NOT LIMITED TO ANY IMPLIED WARRANTIES OF MERCHANTABILITY OR FITNESS FOR A PARTICULAR PURPOSE.THIS WARRANTY DOES NOT COVER OR PROVIDE FOR THE REIMBURSEMENT OVERPAYMENT OF INCIDENTAL OR CONSEQUENTIAL DAMAGES. Some states do not allow this exclusion or limitation of incidental or consequential damages so the above limitation or exclusion may not apply to you. LEGAL REMEDIES: This warranty gives you specific legal rights, and you may also have other rights which vary from state to state. This warranty

is void outside the United States of America and Canada.

PROCEDURE FOR OBTAINING PERFORMANCE OF WARRANTY: If, after following the instructions in the owner's manual you are certain that the Product is defective, pack the Product carefully (preferably in its original packaging). Disconnect the battery from the Product and separately secure the battery in its own separate packaging within the shipping carton. The Product should include all parts and accessories originally packaged with the Product. Include evidence of original purchase and a note describing the defect that has caused you to return it. The Product should be shipped freight prepaid, by traceable means, to warrantor at:

Uniden America Service 4700 Amon Carter Blvd, Fort Worth, TX 76155 (800) 297-1023, 7:00 a.m. to 7:00 p.m. CST, Monday through Friday: 9:00 a.m. to 5:00 p.m. CST. Saturday, Sunday and Holidays (except Thanksgiving and Christmas).

Covered under one or more of the following U.S. patents: 4.684,870 4.734,049 5.203,015 5.214,789 5.491.745 5.497.508 5.517.677 5.557.606 5,574,994 5,610,946 5,613,201 5,625,870 5,627,876 5,628,059 5,634,196 5,634,205 5,678,176 5,697,096 5,717,312 5,722,070 5.787.345 5.901.341 6.021.326 6.084.861 6,163,691 6,195,415 6,353,730 6,839,550 6.980.770

Uniden

© 2007 Uniden America Corporation All rights reserved Printed in China UTZZ01025ZA(0)